

SL2-LED20 LED Strip Light

SPECIFICATIONS		
Watts	20	
Lumens	2472	
Efficacy	122.7 Lm/W	
Replaces Up To	2 Lamp T8	
Color Temp	Selectable - 3K, 4K, 5K	
Certification	cULus, IP20	
Operating Temp	-30°C to +40°C	
Voltage	120-277V*	
LED Life (L70)	>100,000 hours	
Housing Material	Steel	
Lens Material	Polycarbonate	
Lens Type	Frosted	
Mounting	Surface mount, suspended mount using linear ceiling pendant mount kit.	
Total Harmonic Distortion	4.3%	
Power Factor	0.99	
CRI	80	
Internal Surge Protection	2KV	
Weight	2.8 lbs	

**Color temperature is selectable and can be adjusted on the fixture through a switch. The default switch setting is set to 4K on the fixture.



DESCRIPTION

The SL4-LED30 strip light provides a highly efficient lumen output of approx. 2400 lumens. The frosted linear lens provides uniform light distribution ideal for use in shops, coves and general area lighting.

APPLICATIONS



General Area Lighting

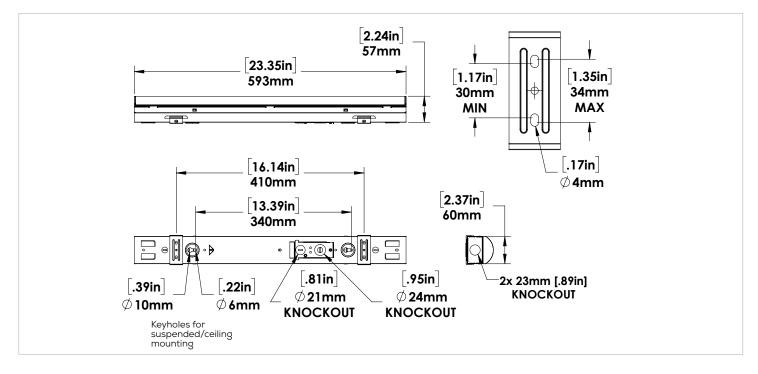
FEATURES

- Fixture can be set at a color temperature of 3000K, 4000K or 5000K while installing through a switch inside the housing
- Narrow, linear design with frosted lens for uniform light distribution
- Join up to 35 fixtures on a single circuit using easy connector steel plates. Fixtures are daisy chained with line wires fished though the housing continuous row.
- Options: Dimming high frequency motion sensor, remote control, battery back up, wire cage, reflector wings, linear ceiling pendant mount kit.

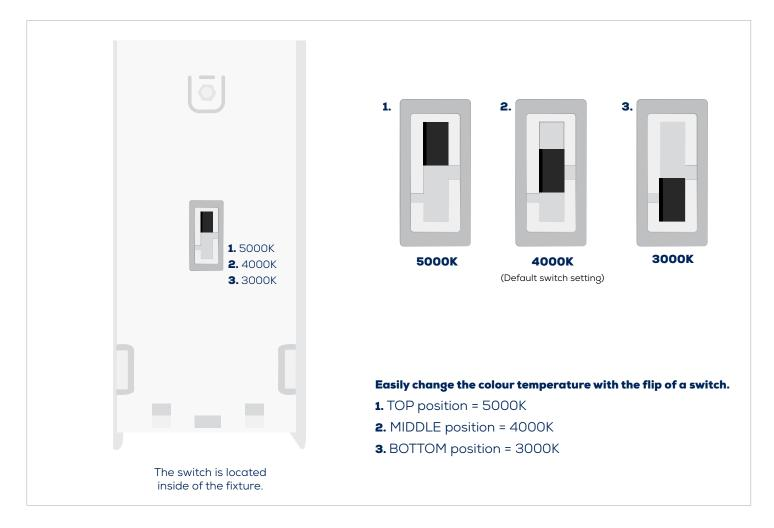
1



DIMENSIONS



COLOUR SELECTABLE SWITCH






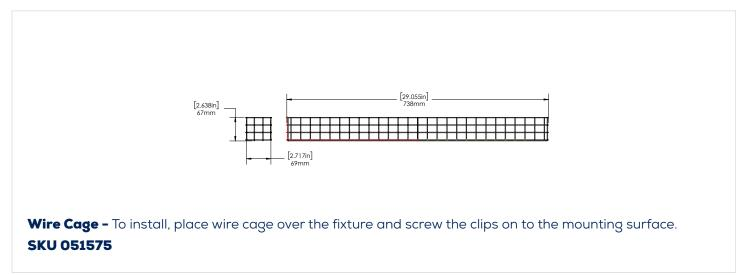
LINEAR CEILING PENDANT MOUNT KIT

Contains 2 x 5 foot aircraft cables with ceiling mounting plates, fixture mounting rod and nut, 6 drywall anchors, and 6 screws. SKU 051331

REFLECTOR WINGS



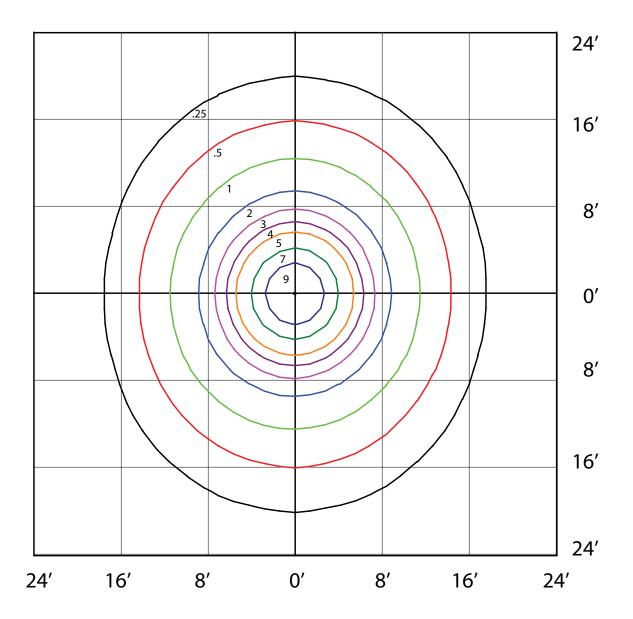
WIRE CAGE



SL2-LED20-B-4K-DIM(SL2-LED20-B-VK-DIM MOUNTED AT 8 FEET

Mounting Height = 8 Ft Maximum Calculated Value = 11.55 Fc

Total Lumens = 2448





DHFS MOTION SENSOR

Dimming High Frequency Motion Sensor is factory installed.

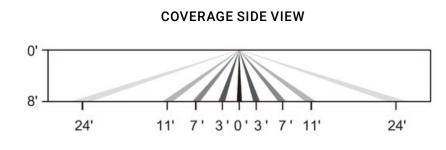
RC100 REMOTE

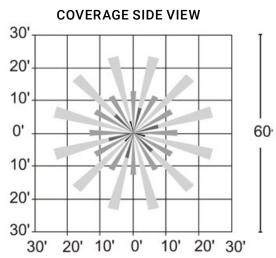
** Required additional purchase for custom configurations

DEFAULT SENSOR SETTINGS					
BRIGHTNESS	SENSITIVITY	HOLD TIME	DAYLIGHT SENSOR	STAND-BY DIM	STAND-BY TIME
100%	100%	5 minutes	Disabled	DIM: 30%	60 minutes

DHFS SENSOR SPECIFICATIONS			
POWER SUPPLY	100-277 VAC, SINGLE PHASE, 60HZ		
	100-347 VAC, SINGLE PHASE, 60HZ		
	208/230/480 VAC, PHASE TO PHASE, 60HZ		
MAXIMUM LOAD	100-120 VAC, 800W, TUNGSTEN		
	100-120 VAC, 800W, ELECTRONIC BALLAST/LED DRIVER		
	230-240 VAC, 300W, ELECTRONIC BALLAST/LED DRIVER		
	277 VAC, 1200W, ELECTRONIC BALLAST/LED DRIVER		
	347 VAC, 1200W, ELECTRONIC BALLAST/LED DRIVER		
	480 VAC, 480W, ELECTRONIC BALLAST/LED DRIVER		
HIGH FREQUENCY SYSTEM	5.8GHZ +/-75MHZ		
DIM CONTROL OUTPUT	0-10V DC DIMMING, 25MA		
DETECTION RADIUS/ANGLE	MAX 8M (26FT) AT 360°		
MOUNTING HEIGHT	MAX 6M (20FT)		
HUMIDITY	MAX 95% RELATIVE HUMIDITY		
OPERATING TEMP.	-40°C TO +70°C		
CYCLES	200,000 ON/OFF CYCLES		
CERTIFICATIONS	cRUus, FCC		
PROGRAMMING	WIRELESS PROGRAMMING USING RC-100 REMOTE		

DHFS DETECTION RANGE & RADIUS/ANGLE





ORDERING GUIDE



*Standard Configuration.

FIELD INSTALLED ACCESSORIES

CHECK THE ACCESSORIES YOU WISH TO ORDER:

- 051575 SL2-LED WIRE CAGE
- 051331 LINEAR CEILING PENDANT MOUNT KIT
- 051574 SL2-LED REFLECTOR WINGS KIT WHT
- 052267 RC-100 MOTION SENSOR REMOTE CONTROL