



Ruggedly designed LED floodlight series available in 5 wattages with various mounting options in a uniformly distributed wide beam.

Project	
Туре	
Date	
Notes	



#### **APPLICATIONS**

Ideal for building façades, sign lighting, area lighting, and wall washing in both commercial and industrial applications.

# **SPECIFICATIONS**

### Construction

Precision die cast aluminum housing with tempered glass lens fastened to the fixture with tamperproof screws. The fixture offers superior heat sinking with air-flow fins on the top and bottom. The driver enclosure is separate from the optics for improved thermal management.

#### **Optics**

Unit has a custom built LED array which creates a uniformly distributed wide beam. LEDs have a color temperature of 5000K as standard and an efficacy of 108 lumens/watt. The CRI is greater than 80 and the operating temperature range is -40°C to +40°C. LED life of 100,000 hours.

#### Electrical

Total system wattage of the unit is 20W. The standard unit has a high efficiency driver that operates at 120 - 277V.

#### Mounting

Fixture is available with a ½" NPT knuckle that mounts to a 4" octagon box (sold separately)

#### Finish

Standard finish is Bronze.

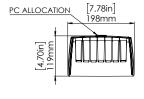
#### Photocell

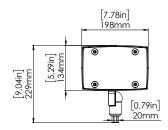
Photocell is optional. Fixture has an allocation for the photocell at the back of the housing.

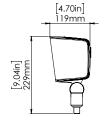
Watts	20W
Lumens	2,147
Efficacy	108 lumens per watt

Operating Temperature	-40°C to +40°C
Certification	cULus, IP66, DLC
Warranty	5 Years
Color Temperature	5000K (standard)
LED life	100,000 hours
Voltage	120-277V (standard) 120, 347-480,480V (options)
Mounting	Knuckle
Power Factor	0.93
Total Harmonic Distortion	14.91%
CRI	>80

## DIMENSIONS









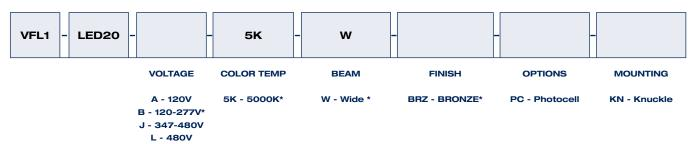








# ORDERING GUIDE



<sup>\*</sup> Standard configuration