



Cover plate not included.

APPLICATIONS

Ideal for building façades, sign lighting and wall washing in both commercial and industrial applications.

SPECIFICATIONS

Construction

Precision die cast aluminum housing with clear tempered glass lens. Superior heat sink design with air-flow fins on the top and bottom to maximize fixture life.

LED configuration

Each unit has two high efficiency Chips on Board (COBs) that delivers 4,600 lumens. The LEDs have a color temperature of 5,000K as standard. 4000K, 3000K also available. The CRI is greater than 70 and the operating temperature range is -40°C to +40°C.

Beam Distribution

DIMENSIONS

NEMA 7H X 6V (wide) is standard. NEMA 3H X 3V (narrow) is available as an option.

Electrical

Total system wattage of the unit is 40W. The standard unit has a high efficiency driver that operates at 120 - 277V.

Mounting

Standard unit is available with two mounting options: - Knuckle mount - 1/2" NPT Knuckle. Round cover for 4" octagon box sold separately. - Yoke mount - 3.64" deep yoke with watertight connector.

Finish

Standard finish is Bronze. Please consult factory for custom color.

Accessories

Visor, Polycarbonate lens, Wire Guard, Photocell, Phillips Dynadimmer. Phillips Dynamdimmer dims the fixture to 25% for 6 hours instead of operating at 100% at all times.



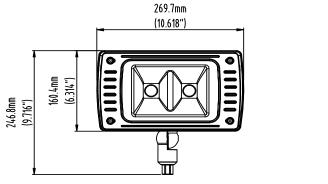
Project	
Туре	
Date	
Notes	

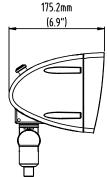
RFL2-LED40

LED Floodlight

Input Watts	40W
Lumens	min. 4,600
Efficacy	min. 115 lumens per watt

Operating Temperature	-40°C to +40°C				
Certification	cULus, IP65				
Warranty	5 Years				
Color Temperature	5000K (standard) 4000K (option) 3000K (option)				
LED life	100,000 hours				
Effective Projected Area (EPA Rating)	0.45 sq ft				
Total Harmonic Distortion	10%				
Power Factor	0.988				







With optional Narrow beam (3X3)

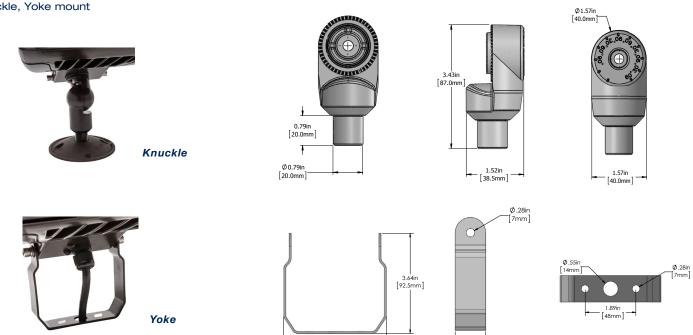


RDALIGHTING.COM 02 | 2017



MOUNTING OPTIONS

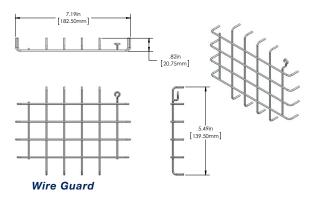
Knuckle, Yoke mount

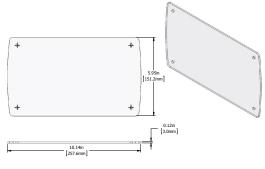


3.74in [95mm]

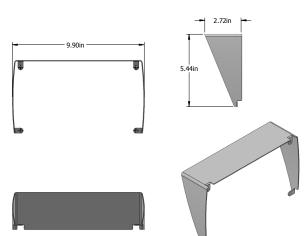
ACCESSORIES

Polycarbonate lens, Wire guard, Visor





Polycarbonate Lens



.98in

[25mm]

Visor



ORDERING GUIDE

RFL2 - LED40 -		-				-
	VOLTAGE	COLOR TEMP	BEAM	FINISH	MOUNTING	OPTIONS
	B - 120 - 277V* A - 120V F - 277V	5K - 5000K* 4K - 4000K 3K - 3000K	W - Wide (7X6)* N - Narrow (3X3)	BRZ - BRONZE* CC - CUSTOM COLOR	YK - Yoke* KN - Knuckle*	V - Visor WG - Wire Guard PCL - Polycarbonate Lens PC - Photocell

* Standard configuration